### How to merge multiple files together to hand into Turnitin and how to hand in multiple documents

#### Contents

Why do I need to merge multiple files?	1
Do you want to merge the same file types together e.g. 2 or more Word documents?  Do you want to merge different file types together as one large file as a pdf?  Do you have to hand in multiple parts to one assignment?	2
	3
	4
Do you have multiple files that are not text based that you need to hand in?	4

#### Why do I need to merge multiple files?

When you hand in an assignment to Aula it will get uploaded directly to Turnitin.

▲ Turnitin will only accept one file at a time.

If you have multiple files you need to do one of the following.

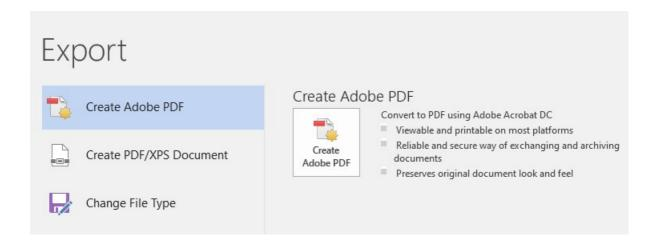
## Do you want to merge the same file types together e.g. 2 or more Word documents?

If you have multiple Word or PowerPoint documents and need them all in one document.

- 1. Copy and paste from other files so all information is in one document.
- 2. Include your cover sheets, you cannot hand in these in as a separate file.
- 3. **Turn this into a PDF file.** You can do this by following the steps below:
  - On either Word or PowerPoint click file on the top ribbon.



Then choose "export" and "Create Adobe pdf" you will then need to save the file.

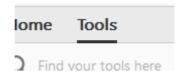


# Do you want to merge different file types together as one large file as a pdf?

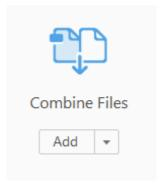
You can use "**Adobe Acrobat Pro**" to do this. This piece of software is available on Apps Anywhere https://appsanywhere.coventry.ac.uk/



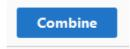
1. To do this open the program and select "Tools" in the top left hand corner



2. Then click "Combine Files"



- Then click "Add files" (Add all the files you need to combine together)
- Then click "Combine"



You will then need to save the file.

#### Do you have to hand in multiple parts to one assignment?

You may have to hand in two parts for an assignment such as a "presentation" and a "report"

Normally, you will have two separate hand in portals for this type of situation.

⚠ If you can only see one flag this up with your teacher or <a href="mailto:cugtels@coventry.ac.uk">cugtels@coventry.ac.uk</a>

### Do you have multiple files that are not text based that you need to hand in?

If you need to hand in multiple, non-text-based files or a mixture of text-based files and a video

- 1. You'll need to upload these to OneDrive and then share them with your tutor
- Paste the OneDrive document link into a Word document or your Cover Sheet and hand in via AULA/Turnitin. (see the One Drive guide here)

http://www.cugtel.coventry.domains/support-for-students/office-365/

\* . (Do not use this for a single file hand in use one of the above options)